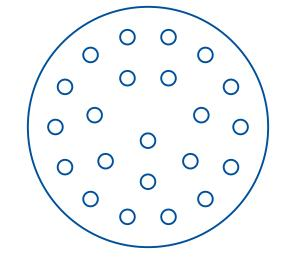
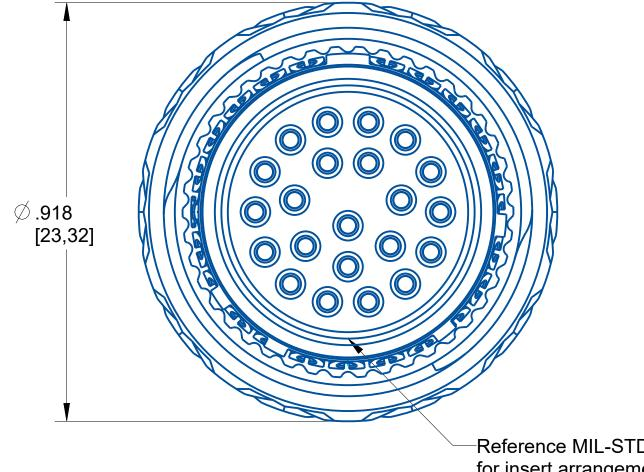
## Insert Arrangement 12-35

(Front face of Pin insert shown)



No. of Contacts	22
Contact Size	22D



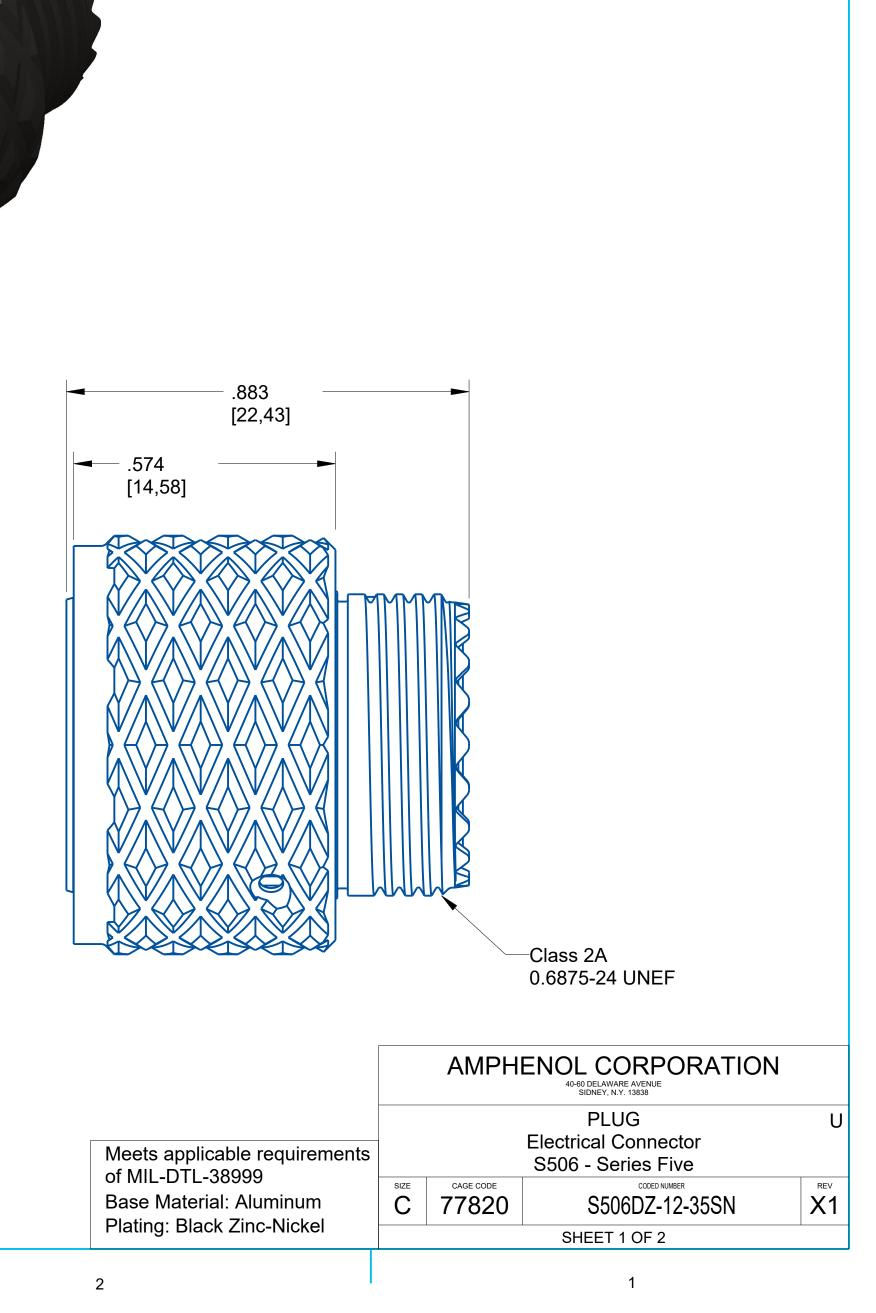


Reference MIL-STD-1560C
for insert arrangement details.
For non-MS arrangements
consult Amphenol.

NOTE:

-DRAWING NOT TO SCALE -DIMENSIONS SUBJECT TO CHANGE -DIMENSIONS ARE IN INCHES [MM]

PROPERTY OF AMPHENOL AEROSPACE. ALL RIGHTS RESERVED.



NOTE:

-DRAWING NOT TO SCALE -DIMENSIONS SUBJECT TO CHANGE -DIMENSIONS ARE IN INCHES [MM]

PROPERTY OF AMPHENOL AEROSPACE. ALL RIGHTS RESERVED.

MATI S500I S501I S507I

## SUGGESTED MATING CONNECTOR(S)\*

TING P/N	DESCRIPTION
0DZ-12-35PN	WALL MOUNT RECEPTACLE
1DZ-12-35PN	CABLE/IN-LINE RECEPTACLE
7DZ-12-35PN	JAM NUT RECEPTACLE

\*FOR ALTERNATIVE SUGGESTIONS CONSULT AMPHENOL AEROSPACE \*\*SUGGESTED MATING CONNECTORS DO NOT TAKE INTO ACCOUNT ANY MOD CODES PROVIDED WITH REQUESTED PART NUMBER CONSULT AMPHENOL AEROSPACE FOR MORE INFORMATION

	AMPH	ENOL CORPORATION 40-60 DELAWARE AVENUE SIDNEY, N.Y. 13838	
		PLUG Electrical Connector S506 - Series Five	U
size C	cage code <b>77820</b>	CODED NUMBER S506DZ-12-35SN	X1
SHEET 2 OF 2			

1